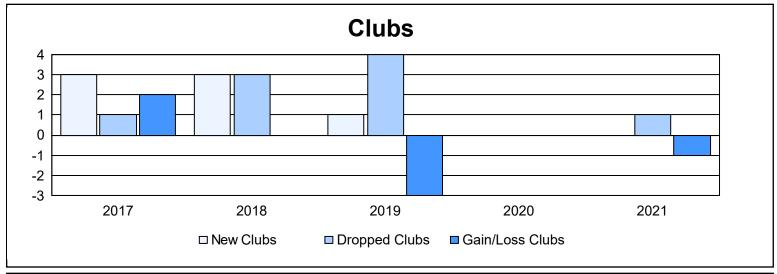
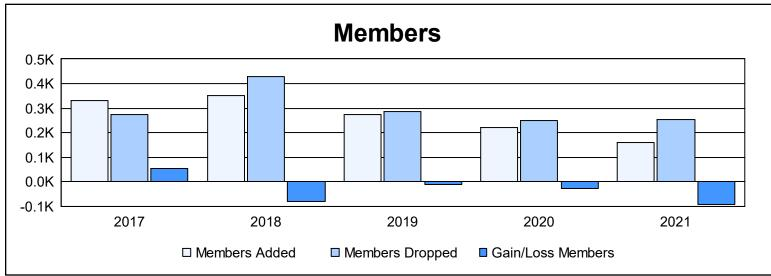
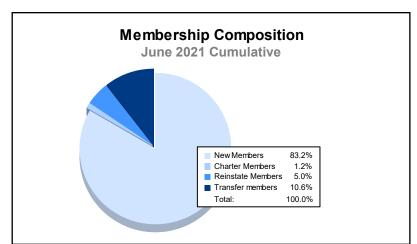
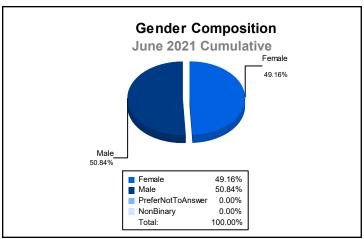
District 35 I As of June 2021 Cumulative

Year	New Clubs	Dropped Clubs	Gain/ Loss Clubs	New Members	Charter Members	Reinstate Members	Transfer Members	Total Member Added	Total Members Dropped	Gain/ Loss Members
2016-2017	3	1	2	166	116	9	38	329	273	56
2017-2018	3	3	0	220	74	20	37	351	430	-79
2018-2019	1	4	-3	186	46	19	24	275	287	-12
2019-2020	0	0	0	163	11	19	28	221	249	-28
2020-2021	0	1	-1	134	2	8	17	161	254	-93
Average	1	2	0	174	50	15	29	267	299	-31









MBR0065 Page 2 of 2 2/5/2022 4:58:29AM